OKLAHOMA HORSE RACING COMMISSION
STATISTICAL REPORT OF OPERATIONS
FAIR MEADOWS AT TULSA – COUNTY FAIR RACE MEETING
MAY 26, 2005 THROUGH
JUNE 22, 2005



Jeff A. McMahan State Auditor and Inspector

August 8, 2005

## TO THE MEMBERS OF THE OKLAHOMA HORSE RACING COMMISSION

Transmitted herewith is the Statistical Report of Operations for Fair Meadows at Tulsa – County Fair Race Meeting, May 26, 2005 through June 22, 2005, which is the result of our monitoring and data accumulation.

We wish to take this opportunity to express our appreciation for the assistance and cooperation extended to our office during this time.

The Office of the State Auditor and Inspector is committed to serve the public interest by providing independent oversight by issuing reports that serve as a management tool to the State. Our goal is to ensure a government, which is accountable to the people of the State of Oklahoma.

Sincerely,

JEFF A. McMAHAN, CFE State Auditor and Inspector

# OKLAHOMA HORSE RACING COMMISSION STATISTICAL REPORT OF OPERATIONS FAIR MEADOWS AT TULSA – COUNTY FAIR RACE MEETING MAY 26, 2005 THROUGH JUNE 22, 2005

### **TABLE OF CONTENTS**

	PAGE
INTRODUCTORY COMMENTS	ii
STATE AUDITOR AND INSPECTOR LETTER	1
DISTRIBUTION SUMMARY OF NET WAGERED	2
DISTRIBUTION SUMMARY OF NET WAGERED - SIMULCAST DAYS	3
NET WAGERED BY POOL	4
NET WAGERED BY BREED	5
NUMBER OF RACES BY BREED	6
OTHER STATISTICAL INFORMATION	7
PRIOR YEAR COMPARISON OF DISTRIBUTION SUMMARY OF NET WAGERED	8
PRIOR YEAR COMPARISON OF NET WAGERED BY POOL	9
PRIOR YEAR COMPARISON OF NET WAGERED BY BREED	10
PRIOR YEAR COMPARISON OF NUMBER OF RACES BY BREED	11
PRIOR YEAR COMPARISON OF OTHER STATISTICAL INFORMATION	12
ENDNOTES	13
APPENDIX	14

### **INTRODUCTORY COMMENTS**

Statistical data and information contained herein are for presentation purposes only. Summations may differ due to rounding.

Statistical data compiled for this report is presented as a summary of wagers (handle), distribution of fees, commissions, and purses for each race meeting by association or fair. This compilation of statistical data does not purport to replace any association or independent auditor's end-of-meet conclusions.

Data contained in this report was compiled from the United Tote Company located at Fair Meadows in Tulsa, Oklahoma.

Reference notes behind titles (See Note) indicate clarifying data in the Endnotes of this report.

A glossary of report terms, titles, and headings can be found in the Appendix.



Jeff A. McMahan State Auditor and Inspector

## TO THE MEMBERS OF THE OKLAHOMA HORSE RACING COMMISSION

We compiled the information presented in this report from the statistical data obtained from the United Tote Company located at Fair Meadows for the County Fair Race Meeting for May 26, 2005 through June 22, 2005.

We were not engaged to perform an audit in accordance with generally accepted auditing standards, the objective of which would be the expression of an opinion on specified elements or accounts. Accordingly, we do not express such an opinion. This report relates only to the procedures specified above and does not extend to any financial statements of the racetracks taken as a whole.

In planning and performing these procedures, we considered the internal control structure of the pari-mutuel departments; however, our procedures were substantially less in scope than the procedures we would have applied if we had been engaged to express an opinion on the internal controls. Accordingly, we do not express an opinion on their internal control structure.

Sincerely,

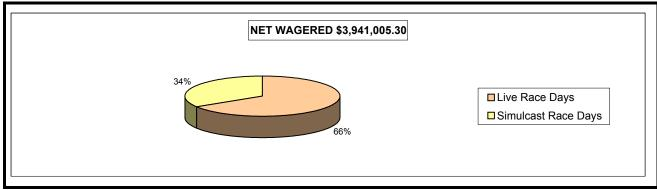
JEFF A. McMAHAN, CFE State Auditor and Inspector

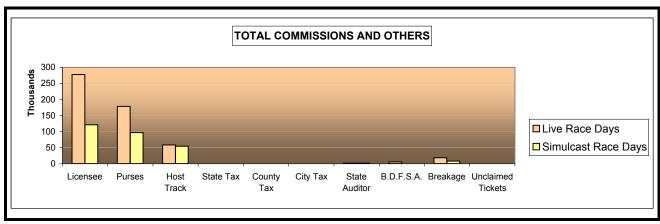
A. McMahan

August 4, 2005

#### OKLAHOMA HORSE RACING COMMISSION STATISTICAL REPORT OF OPERATIONS FAIR MEADOWS AT TULSA - COUNTY FAIR RACE MEETING DISTRIBUTION SUMMARY OF NET WAGERED MAY 26, 2005 THROUGH JUNE 22, 2005

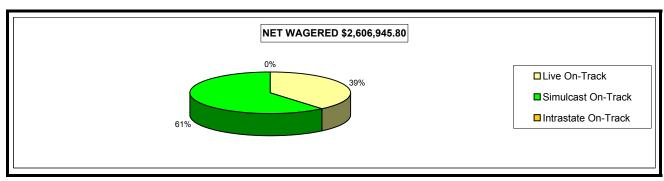
	Live Days	Simulcast Days	Total	Guest Facilities (See Note 1)	Grand Total
NET WAGERED	\$2,606,945.80	\$1,334,059.50	\$3,941,005.30	\$1,022,002.50	\$4,963,007.80
COMMISSIONS:					
Licensee	277,795.04	121,067.63	398,862.67	30,217.73	429,080.40
Purses	178,326.28	96,738.50	275,064.78	15,100.71	290,165.49
Host Track	58,338.29	54,527.71	112,866.00	0.00	112,866.00
State Tax	0.00	0.00	0.00	0.00	0.00
County Tax (See Note 4)	0.00	0.00	0.00	0.00	0.00
City Tax (See Note 4)	0.00	0.00	0.00	0.00	0.00
State Auditor	1,592.47	1,255.51	2,847.98	0.00	2,847.98
Breeding Development Fund					
Special Account (B.D.F.S.A.)	5,676.45	0.00	5,676.45	359.63	6,036.08
OTHERS:					
Breakage	18,564.37	8,128.93	26,693.30	0.00	26,693.30
Unclaimed Tickets (See Note 3)	0.00	0.00	0.00	0.00	0.00
TOTAL COMMISSIONS					
AND OTHERS:	540,292.90	281,718.28	822,011.18	\$45,678.07	\$867,689.25
NET PAID TO THE PUBLIC	\$2,066,652.90	\$1,052,341.22	\$3,118,994.12		






#### OKLAHOMA HORSE RACING COMMISSION STATISTICAL REPORT OF OPERATIONS FAIR MEADOWS AT TULSA - COUNTY FAIR RACE MEETING DISTRIBUTION SUMMARY OF NET WAGERED-LIVE DAYS MAY 26, 2005 THROUGH JUNE 22, 2005

			Live Day	S			
	Liv	re e		ulcast	Intras	tate	Grand
	On-Track	OTW	On-Track	OTW	On-Track	OTW	Total
						•	
NET WAGERED	\$1,014,473.70	\$0.00	\$1,592,472.10	\$0.00	\$0.00	\$0.00	\$2,606,945.80
COMMISSIONS:							
Licensee	135,228.06	0.00	142,566.98	0.00	0.00	0.00	277,795.04
Purses	67,614.30	0.00	110,711.98	0.00	0.00	0.00	178,326.28
Host Track	0.00	0.00	58,338.29	0.00	0.00	0.00	58,338.29
State Tax	0.00	0.00	0.00	0.00	0.00	0.00	0.00
County Tax	0.00	0.00	0.00	0.00	0.00	0.00	0.00
City Tax	0.00	0.00	0.00	0.00	0.00	0.00	0.00
State Auditor	0.00	0.00	1,592.47	0.00	0.00	0.00	1,592.47
Breeding Development Fund							
Special Account (B.D.F.S.A.)	5,676.45	0.00	0.00	0.00	0.00	0.00	5,676.45
OTHERS:							
Breakage	7,360.24	0.00	11,204.13	0.00	0.00	0.00	18,564.37
Unclaimed Tickets	0.00	0.00	0.00	0.00	0.00	0.00	0.00
TOTAL COMMISSIONS							
AND OTHERS:	215,879.05	0.00	324,413.85	0.00	0.00	0.00	540,292.90
NET PAID TO THE PUBLIC	\$798,594.65	\$0.00	\$1,268,058.25	\$0.00	\$0.00	\$0.00	\$2,066,652.90

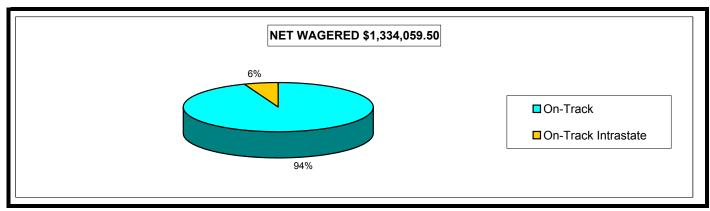


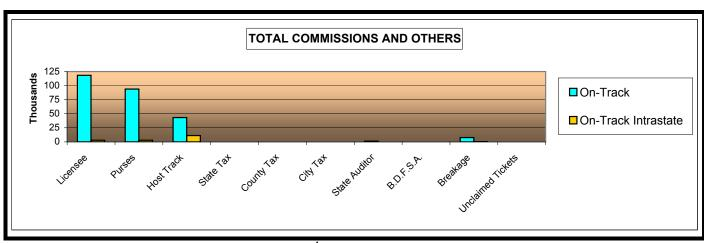


### OKLAHOMA HORSE RACING COMMISSION STATISTICAL REPORT OF OPERATIONS

# FAIR MEADOWS AT TULSA - COUNTY FAIR RACE MEETING DISTRIBUTION SUMMARY OF NET WAGERED-SIMULCAST DAYS MAY 26, 2005 THROUGH JUNE 22, 2005

		Simulcas	t Days		
	Simulcas		Intrasta	ite	Grand
	On-Track	OTW	On-Track	OTW	Total
NET WAGERED	\$1,255,511.80	\$0.00	\$78,547.70	\$0.00	\$1,334,059.50
COMMISSIONS:					
Licensee	118,250.97	0.00	2,816.66	0.00	121,067.63
Purses	93,921.84	0.00	2,816.66	0.00	96,738.50
Host Track	43,259.39	0.00	11,268.32	0.00	54,527.71
State Tax	0.00	0.00	0.00	0.00	0.00
County Tax	0.00	0.00	0.00	0.00	0.00
City Tax	0.00	0.00	0.00	0.00	0.00
State Auditor	1,255.51	0.00	0.00	0.00	1,255.51
Breeding Development Fund					
Special Account (B.D.F.S.A.)	0.00	0.00	0.00	0.00	0.00
OTHERS:					
Breakage	7,727.94	0.00	400.99	0.00	8,128.93
Unclaimed Tickets	0.00	0.00	0.00	0.00	0.00
TOTAL COMMISSIONS					
AND OTHERS:	\$264,415.65	\$0.00	\$17,302.63	\$0.00	\$281,718.28
NET PAID TO THE PUBLIC	\$991,096.15	\$0.00	\$61,245.07	\$0.00	\$1,052,341.22

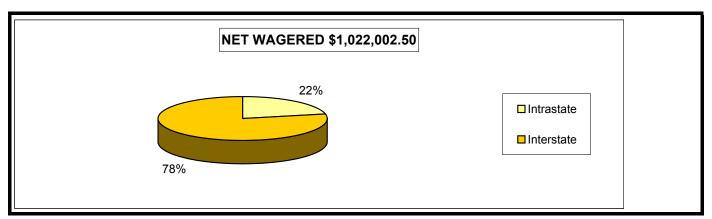


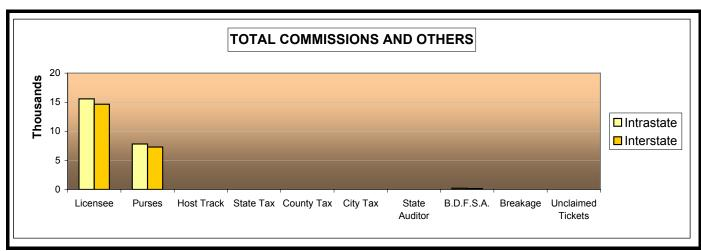


### OKLAHOMA HORSE RACING COMMISSION STATISTICAL REPORT OF OPERATIONS

# FAIR MEADOWS AT TULSA - COUNTY FAIR RACE MEETING DISTRIBUTION SUMMARY OF NET WAGERED-GUEST FACILITIES MAY 26, 2005 THROUGH JUNE 22, 2005

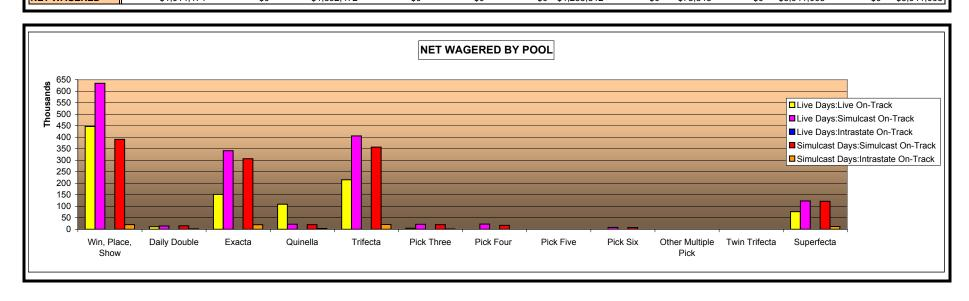
		Guest Fac		Cuand
		(See No Intrastate	Interstate	Grand Total
		IIIII dState	interstate	Total
NET WAGERED		\$220,509.90	\$801,492.60	\$1,022,002.50
COMMISSIONS:				
Licensee		15,566.79	14,650.94	30,217.73
Purses		7,811.46	7,289.25	15,100.71
Host Track		0.00	0.00	0.00
State Tax		0.00	0.00	0.00
County Tax		0.00	0.00	0.00
City Tax		0.00	0.00	0.00
State Auditor		0.00	0.00	0.00
Breeding Development Fund				
Special Account (B.D.F.S.A.)		202.33	157.30	359.63
OTHERS:				
Breakage		0.00	0.00	0.00
Unclaimed Tickets		0.00	0.00	0.00
TOTAL COMMISSIONS				
AND OTHERS:	\$0.00	\$23,580.58	\$22,097.49	\$45,678.07





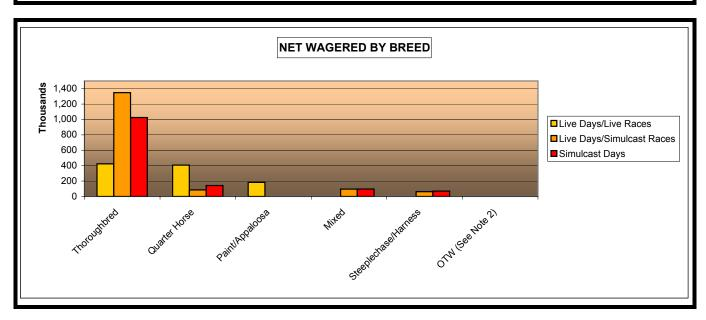
#### OKLAHOMA HORSE RACING COMMISSION STATISTICAL REPORT OF OPERATIONS FAIR MEADOWS AT TULSA - COUNTY FAIR RACE MEETING NET WAGERED BY POOL MAY 26, 2005 THROUGH JUNE 22, 2005

1			Live Days					Simulca	st Days				
7	Live Race	s	Simulcast R	aces	Intrast	ate	Simulcas	t Races	Intras	tate	Tota	ıl	Grand
	On-Track	OTW	On-Track	OTW	On-Track	OTW	On-Track	OTW	On-Track	OTW	On-Track	OTW	Total
Win, Place, Show	\$446,829	\$0	\$634,257	\$0	\$0	\$0	\$390,583	\$0	\$20,107	\$0	\$1,491,776	\$0	\$1,491,776
Daily Double	11,033	0	14,381	0	0	0	14,911	C	1,690	0	42,015	0	42,015
Exacta	151,537	0	341,260	0	0	0	306,559	C	19,914	0	819,270	0	819,270
Quinella	108,934	0	21,910	0	0	0	20,286	C	3,333	0	154,463	0	154,463
Trifecta	214,989	0	405,561	0	0	0	356,865	C	20,955	0	998,370	0	998,370
Pick Three	4,593	0	21,603	0	0	0	20,073	C	471	0	46,740	0	46,740
Pick Four	0	0	22,599	0	0	0	17,151	C	0	0	39,749	0	39,749
Pick Five	0	0	0	0	0	0	0	C	0	0	0	0	(
Pick Six	0	0	7,884	0	0	0	7,270	C	0	0	15,154	0	15,154
Other Multiple Pick	0	0	0	0	0	0	0	C	0	0	0	0	(
Twin Trifecta	0	0	0	0	0	0	0	C	0	0	0	0	(
Superfecta	76,559	0	123,018	0	0	0	121,814	C	12,078	0	333,468	0	333,468
NET WAGERED	\$1,014,474	\$0	\$1,592,472	\$0	\$0	\$0	\$1,255,512	\$0	\$78,548	\$0	\$3,941,005	\$0	\$3,941,005



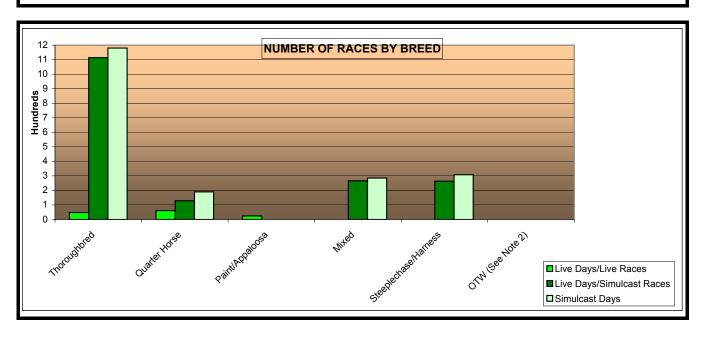
#### OKLAHOMA HORSE RACING COMMISSION STATISTICAL REPORT OF OPERATIONS FAIR MEADOWS AT TULSA - COUNTY FAIR RACE MEETING NET WAGERED BY BREED MAY 26, 2005 THROUGH JUNE 22, 2005

	Live D	ays		Total	Total	
	Live Races	Simulcast Races	Simulcast Days	Live Races	Simulcast Races	Grand Total
Thoroughbred	\$423,853	\$1,348,646	\$1,025,494	\$423,853	\$2,374,140	\$2,797,994
Quarter Horse	407,391	85,670	142,019	407,391	227,689	635,080
Paint/Appaloosa	183,229	0	0	183,229	0	183,229
Mixed	0	95,431	96,825	0	192,256	192,256
Steeplechase/Harness	0	62,725	69,722	0	132,447	132,447
OTW (See Note 2)	0	0	0	0	0	0
NET WAGERED	\$1,014,474	\$1,592,472	\$1,334,060	\$1,014,474	\$2,926,532	\$3,941,005



#### OKLAHOMA HORSE RACING COMMISSION STATISTICAL REPORT OF OPERATIONS FAIR MEADOWS AT TULSA - COUNTY FAIR RACE MEETING NUMBER OF RACES BY BREED MAY 26, 2005 THROUGH JUNE 22, 2005

	Live D	ays		Total	Total	
	Live Races	Simulcast Races	Simulcast Days	Live Races	Simulcast Races	Grand Total
Thoroughbred	48	1,114	1,180	48	2,294	2,342
Quarter Horse	61	129	190	61	319	380
Paint/Appaloosa	24	0	0	24	0	24
Mixed	0	266	285	0	551	551
Steeplechase/Harness	0	264	308	0	572	572
OTW (See Note 2)	0	0	0	0	0	С
NET WAGERED	133	1,773	1,963	133	3,736	3,869



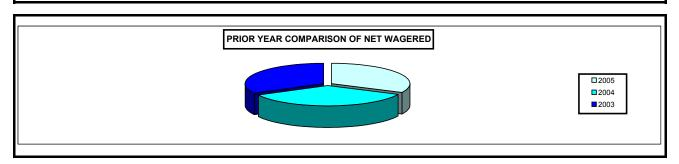
#### OKLAHOMA HORSE RACING COMMISSION STATISTICAL REPORT OF OPERATIONS FAIR MEADOWS AT TULSA - COUNTY FAIR RACE MEETING OTHER STATISTICAL INFORMATION MAY 26, 2005 THROUGH JUNE 22, 2005

	Live Days (See Note 5 )	Simulcast Days (See Note 5)	Race Meeting Totals/Averages
Net Wagered	\$2,606,946	\$1,334,060	\$3,941,005
Attendance	19,757	3,318	23,075
Average Daily Attendance	1,796	255	961
Number of Race Days	11	13	24
Average Daily Handle	236,995.07	102,619.96	164,208.55
Average Daily Wagered Per Capita	\$131.95	\$402.07	\$170.79
LIVE RACES  Average Wagered Per Race: Thoroughbred Quarter Horse Paint/Appaloosa Mixed Steeplechase/Harness OTW	\$8,830.28 \$6,678.54 \$7,634.55 \$0.00 \$0.00	\$0.00 \$0.00 \$0.00 \$0.00 \$0.00 \$0.00	\$8,830.28 \$6,678.54 \$7,634.55 \$0.00 \$0.00 \$0.00
Average Races Per Day Thoroughbred Quarter Horse Paint/Appaloosa Mixed Steeplechase/Harness OTW	4.36 5.55 2.18 0.00 0.00 0.00	0.00 0.00 0.00 0.00 0.00 0.00	4.36 5.55 2.18 0.00 0.00 0.00
SIMULCAST RACES Average Wagered Per Race: Thoroughbred Quarter Horse Paint/Appaloosa Mixed Steeplechase/Harness OTW	\$1,210.63 \$664.11 \$0.00 \$358.76 \$237.59 \$0.00	\$869.06 \$747.47 \$0.00 \$339.74 \$226.37 \$0.00	
Average Races Per Day Thoroughbred Quarter Horse Paint/Appaloosa Mixed Steeplechase/Harness OTW	101.27 11.73 0.00 24.18 24.00 0.00	85.69 9.92 0.00 20.46 20.31 0.00	95.58 13.29 0.00 22.96 23.83 0.00
Federal Income Tax Withheld	\$2,032	\$1,609	\$3,641
State Income Tax Withheld	\$325	\$257	\$582

### OKLAHOMA HORSE RACING COMMISSION STATISTICAL REPORT OF OPERATIONS

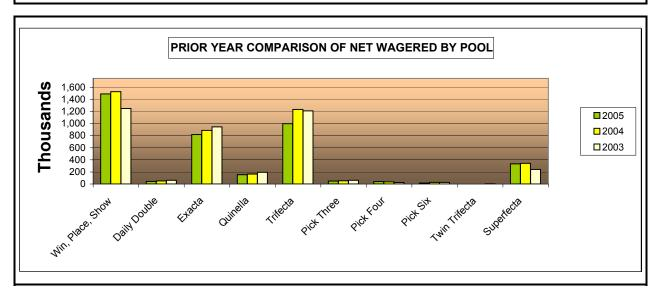
## FAIR MEADOWS AT TULSA - COUNTY FAIR RACE MEETING PRIOR YEAR COMPARISON - DISTRIBUTION SUMMARY OF NET WAGERED MAY 26, 2005 THROUGH JUNE 22, 2005

	2005	2004	2003	2005 to 2004 Increase (Decrease)	% Change	2004 to 2003 increase (Decrease)	% Change
NET WAGERED	\$3,941,005	\$4,322,833	\$4,017,903	(\$381,828)	-9%	\$304,930	8%
COMMISSIONS:							
Licensee	429,080.40	438,622.77	456,132.98	(9,542.37)	-2%	(17,510.21)	-4%
Purses	290.165.49	351,910.38	340,662.03	(61,744.89)	-18%	11,248.35	3%
Host Track	112,866.00	121,002.14	91,688.68	(8,136.14)	-7%	29,313.46	32%
State Tax	0.00	0.00	0.00	0.00	0%	0.00	0%
County Tax (See Note 4)	0.00	0.00	0.00	0.00	0%	0.00	0%
City Tax (See Note 4)	0.00	0.00	0.00	0.00	0%	0.00	0%
State Auditor	2,847.98	3,171.82	7,361.80	(323.84)	-10%	(4,189.98)	-57%
Breeding Development Fund							
Special Account	6,036.08	6,535.18	8,819.84	(499.10)	-8%	(2,284.66)	-26%
OTHERS:							
Breakage	26,693.30	25,530.71	19,507.26	1,162.59	5%	6,023.45	31%
Unclaimed Tickets	0.00	0.00	0.00	0.00	0%	0.00	0%
TOTAL COMMISSIONS AND							
OTHERS	867,689.25	946,773.00	924,172.59	-79,083.75	-8.35%	22,600.41	2%
TOTAL COMMISSIONS							
RECEIVED FROM GUEST							
FACILITIES	45,678.07	39,098.93	76,798.34	6,579.14	16.83%	(37,699.41)	-49%
NET PAID TO THE PUBLIC	\$3,986,683.4	\$4,361,931.9	\$4,094,701.34	-375,248.56	-8.60%	267,230.59	7%



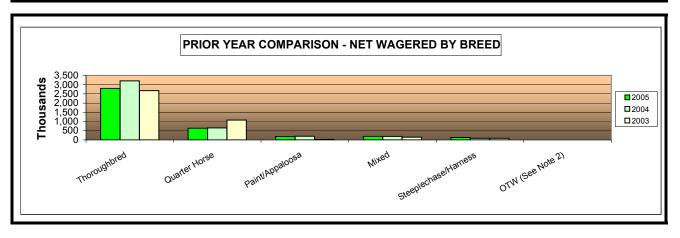
#### OKLAHOMA HORSE RACING COMMISSION STATISTICAL REPORT OF OPERATIONS FAIR MEADOWS AT TULSA - COUNTY FAIR RACE MEETING PRIOR YEAR COMPARISON - NET WAGERED BY POOL MAY 26, 2005 THROUGH JUNE 22, 2005

	2005	2004	2003	2005 to 2004 Increase (Decrease)	% Change	2004 to 2003 increase (Decrease)	% Change
Win, Place, Show	\$1,491,776	\$1,529,844	\$1,251,288	(\$38,068)	-2%	\$278,556	22%
Daily Double	\$42,015	49,582	60,128	(7,567)	-15%	(10,546)	-18%
Exacta	\$819,270	887,935	946,911	(68,665)	-8%	(58,976)	-6%
Quinella	\$154,463	163,694	192,467	(9,231)	-6%	(28,773)	-15%
Trifecta	\$998,370	1,234,965	1,212,521	(236,595)	-19%	22,444	2%
Pick Three	\$46,740	53,831	60,727	(7,091)	-13%	(6,896)	-11%
Pick Four	\$39,749	34,923	24,958	4,826	14%	9,965	40%
Pick Five	\$0	0	0	0	0%	0	0%
Pick Six	\$15,154	26,422	26,415	(11,268)	-43%	7	0%
Other Multiple Pick	\$0	0	0	0	0%	0	0%
Twin Trifecta	\$0	690	1,867	(690)	-100%	(1,177)	-63%
Superfecta	\$333,468	340,947	240,621	(7,479)	-2%	100,326	42%
NET WAGERED	\$3,941,005	\$4,322,833	\$4,017,903	-\$381,828	-9%	304,930	8%



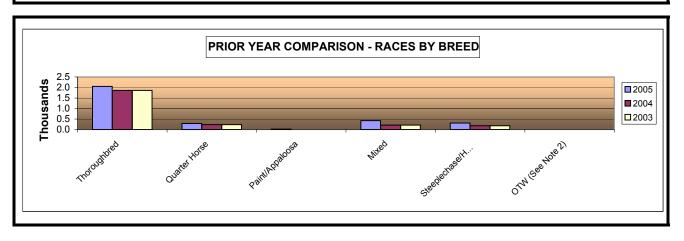
#### OKLAHOMA HORSE RACING COMMISSION STATISTICAL REPORT OF OPERATIONS FAIR MEADOWS AT TULSA - COUNTY FAIR RACE MEETING PRIOR YEAR COMPARISON - NET WAGERED BY BREED MAY 26, 2005 THROUGH JUNE 22, 2005

	2005	2004	2003	2005 to 2004 Increase (Decrease)	% Change	2004 to 2003 increase (Decrease)	% Change
	00 707 004	<b>40.000.450</b>	40.070.700	(0.400, 400)	100/	0504.007	100/
Thoroughbred	\$2,797,994	\$3,200,456	\$2,678,789	(\$402,463)	-13%	\$521,667	19%
Quarter Horse	635,080	652,956	1,080,916	(17,876)	-3%	(\$427,960)	-40%
Paint/Appaloosa	183,229	196,533	24,312	(13,304)	-7%	\$172,221	708%
Mixed	192,256	189,602	148,982	2,654	1%	\$40,620	27%
Steeplechase/Harness	132,447	83,286	84,904	49,161	59%	(\$1,618)	-2%
OTW (See Note 2)	0	0	0	0	0%	\$0	0%
NET WAGERED	\$3,941,005	\$4,322,833	\$4,017,903	(\$381,828)	-9%	\$304,930	8%



#### OKLAHOMA HORSE RACING COMMISSION STATISTICAL REPORT OF OPERATIONS FAIR MEADOWS AT TULSA - COUNTY FAIR RACE MEETING PRIOR YEAR COMPARISON - NUMBER OF RACES BY BREED MAY 26, 2005 THROUGH JUNE 22, 2005

	2005	2004	2003	2005 to 2004 Increase (Decrease)	% Change	2004 to 2003 increase (Decrease)	% Change
Thoroughbred	2,342	2,049	1,860	293	14%	189	10%
Quarter Horse	380	289	238	91	31%	51	21%
Paint/Appaloosa	24	19	2	5	26%	17	850%
Mixed	551	422	215	129	31%	207	96%
Steeplechase/Harness	572	315	182	257	82%	133	73%
OTW (See Note 2)	0	0	0	0	0%	0	0%
NET WAGERED	3,869	3,094	2,497	775	25%	597	24%



#### OKLAHOMA HORSE RACING COMMISSION STATISTICAL REPORT OF OPERATIONS FAIR MEADOWS AT TULSA - COUNTY FAIR RACE MEETING PRIOR YEAR COMPARISON - STATISTICAL INFORMATION MAY 26, 2005 THROUGH JUNE 22, 2005

	2005	2004	2003	2005 to 2004 Increase (Decrease)	% Change	2004 to 2003 increase (Decrease)	% Change
Net Wagered	\$3,941,005	\$4,322,833	\$4,017,903	(381,828)	-8.83%	304,930	7.59%
Attendance	23,075	27,600	23,964	(4,525.00)	-16.39%	3,636	15.17%
Average Daily Attendance	961.46	1,314.29	1,198.20	(352.83)	-26.85%	116	9.69%
Number of Race Days	24	21	20	3.00	14.29%	1	5.00%
Average Daily Handle	\$164,208.55	\$205,849.19	\$200,895.15	(\$41,640.64)	-20.23%	4,954	2.47%
Average Daily Wagered Per Capita	\$170.79	\$156.62	\$167.66	\$14.17	9.05%	(11)	-6.58%
LIVE RACES Average Wagered Per Race: Thoroughbred Quarter Horse Paint/Appaloosa Mixed Steeplechase/Harness OTW	\$8,830.28 \$6,678.54 \$7,634.55 \$0.00 \$0.00	\$13,145.50 \$9,467.74 \$10,343.84 \$0.00 \$0.00 \$0.00	\$8,910.05 \$7,293.80 \$7,521.44 \$0.00 \$0.00 \$0.00	(\$4,315.22) (\$2,789.20) (\$2,709.29) \$0.00 \$0.00 \$0.00	0.00% -29.46% -26.19% 0.00% 0.00%	\$4,235 \$2,174 \$2,822 \$0 \$0 \$0	47.54% 29.81% 37.52% 0.00% 0.00% 0.00%
Average Races Per Day Thoroughbred Quarter Horse Paint/Appaloosa Mixed Steeplechase/Harness OTW	4.36 5.55 2.18 0.00 0.00 0.00	4.5 5.75 2.38 0 0	2.85 6.92 1.71 0 0	(0.14) (0.20) (0.20) 0.00 0.00 0.00	0.00% -3.56% -8.33% 0.00% 0.00%	2 (1) 1 0 0	57.89% -16.91% 39.18% 0.00% 0.00%
SIMULCAST RACES Average Wagered Per Race: Thoroughbred Quarter Horse Paint/Appaloosa Mixed Steeplechase/Harness OTW	\$1,034.93 \$713.76 \$0.00 \$348.92 \$231.55 \$0.00	1,354.80 900.49 0.00 449.29 264.40 0.00	1,277.91 894.40 0.00 692.94 466.51 0.00	(\$319.87) (\$186.73) \$0.00 (\$100.37) (\$32.85) \$0.00	-23.61% -20.74% 0.00% -22.34% -12.42% 0.00%	\$76.89 \$6.09 \$0.00 (\$243.65) (\$202.11) \$0.00	6.02% 0.68% 0.00% -35.16% -43.32% 0.00%
Average Races Per Day Thoroughbred Quarter Horse Paint/Appaloosa Mixed Steeplechase/Harness OTW  Federal Income Tax Withheld	95.58 13.29 0.00 22.96 23.83 0.00	95.86 11.57 0.00 20.10 15.00 0.00 \$18,917.00	91.25 6.55 0.00 10.75 9.10 0.00 \$20,970.00	(0.28) 1.72 0.00 2.86 8.83 0.00 (\$15,276.00)	-0.29% 14.88% 0.00% 14.22% 58.89% 0.00% -80.75%	4.61 5.02 0.00 9.35 5.90 0.00 (2,053)	5.05% 76.64% 0.00% 86.98% 64.84% 0.00%
State Income Tax Withheld	582.00	\$3,042.00	\$2,995.00	(\$2,460.00)	-80.87%	47	1.57%

### **ENDNOTES**

#### NOTE 1

Handle for guest facilities are not considered a part of the total net wagered. Intrastate guest commissions are also reported as a Host payment from another in-state racing facility.

#### NOTE 2

Wagers and number of races placed at OTW sites are not available by breed at this time.

#### **NOTE 3**

2004 unclaimed tickets will be reported in the year-end report for all tracks.

#### NOTE 4

City and County tax amounts represent both live and simulcast races.

#### NOTE 5

Race day number totals, net wagered and attendance is a compilation of on-track and OTW amounts. Therefore, care must be taken when interpreting and analyzing averages.

**APPALOOSA HORSE RACING** The form of horse racing in which each participating horse is an Appaloosa registered with the Appaloosa Horse Club or any successor organization and mounted by a Jockey.

**ARABIAN HORSE RACING** The form of horse racing in which each participating horse is an Arabian registered with the Arabian Horse Club Registry of America and approved by the Arabian Horse Racing Association of America or any successor organization, mounted by a Jockey, and engaged in races on the flat over a distance of not less then one-quarter (1/4) mile or more than four (4) miles.

**ATTENDANCE** Attendance at licensed Oklahoma wagering sites as reported by individual associations or fairs.

**BREEDING DEVELOPMENT FUND SPECIAL ACCOUNT (B.D.F.S.A.)** All monies received by the Commission for deposit in the fund as revenue received from commissions on exotic wagering as determined by Oklahoma Statutes.

**BREAKAGE** The odd cents by which the amount payable on each dollar wagered exceeds a multiple of ten cents.

**COMMISSIONS** Takeout or monies withheld from pari-mutuel wagering as prescribed by Oklahoma Statutes.

**EXOTIC POOLS** Means the total wagers under the pari-mutuel system on the finishing position of two or more horses on one race or on the finishing position on one or more horses for two or more races.

**GUEST FACILITY** An association authorized by the Commission to offer, sell, cash, redeem, or exchange pari-mutuel tickets on races being run at a host association.

**HOST TRACK** An association conducting a licensed pari-mutuel meeting from which authorized contests or entire performances are simulcast.

**INTERSTATE** Refers to between states, i.e. Wagering conducted by a betting system outside the State of Oklahoma on the results of one or more races running at an Oklahoma host association.

**INTRASTATE** Refers to within the State, i.e. the exchange of live racing programs between any Oklahoma racing associations for the purpose of wagering.

**LICENSEE** A pari-mutuel organization granted a license by the Oklahoma Horse Racing Commission to conduct pari-mutuel racing.

**LOCAL TAX (CITY/COUNTY)** Additional takeout designated for distribution to local municipalities. Local municipalities receive a distribution of total monies wagered at an off-track wagering facility as designated by law.

**NET PAID TO PUBLIC** Winnings from pari-mutuel wagers returned to the public.

**NET WAGERED** The Net Wagered column includes all common pool wagering accepted by Oklahoma organizational licenses on live and simulcast races.

**OFF-TRACK WAGERING (OTW)** Any organization licensee shall file with the Oklahoma Horse Racing Commission its plan to conduct pari-mutuel wagering at a facility or facilities located outside the organization licensee's racing enclosure.

**OKLAHOMA BRED PROGRAM** An accredited Oklahoma-Bred horse shall mean an Arabian, Appaloosa, Quarter, Paint, Pinto, Thoroughbred, and any other breed not otherwise specified in the Act, and which meets certain requirements.

**ON-TRACK** Refers to activity at the host track facility.

**PAINT HORSE RACING** The form of horse racing in which each participating horse is a Paint horse registered with the American Paint Horse Association or any successor organization and mounted by a Jockey.

**PARI-MUTUEL** A form of wagering on the outcome of horse races whereby wagers are placed into wagering pools; win, place, show, or other pools designating the finishing position of two or more horses in a race or races. When the outcome of the race or races has been declared official, wagers comprising each pool are distributed as winnings less the amounts retained as takeout: licensee, purses, host, etc.

**PARI-MUTUEL SYSTEM OF WAGERING** A form of wagering on the outcome of horse races in which those who wager purchase tickets of various denominations on a horse or horses.

**PARI-MUTUEL TAX** Tax portion of monies wagered retained by the State of Oklahoma from parimutuel wagering.

**PER CAPITA** Per capita, total wagers divided by total attendance.

**PINTO HORSE RACING** The form of horse racing in which each participating horse is a Pinto horse registered with the Pinto Horse Association of American, Inc., or any successor organization and mounted by a Jockey.

**PURSES** Portion of the takeout retained by horsemen from pari-mutuel wagering as determined by Oklahoma Statutes.

**QUARTER HORSE RACING** The form of horse racing in which each participating horse is a Quarter Horse registered with the American Quarter Horse Association or any successor organization, mounted by a Jockey, and engaged in a race on the flat.

**RACE DAY** A day during which horse races are conducted.

**RACE MEETING** The entire period of time not to exceed twenty (20) calendar days separating any race days for which an organization license has been granted to a person by the Commission to hold horse racing where a pari-mutuel system of wagering is conducted.

**SIMULCAST** Means audio-visual transmission of a race meeting to off-track betting systems for the purpose of accepting wagers on the results of horse racing events. May include the transmission of pari-mutuel wagering odds, amounts wagered and the payoffs of such events, and other horse racing programming relating to the racehorses or participants.

**SIMULCAST DAYS** Days when the organization licensee is not conducting live racing, the licensee may accept wagers on the results of not more than six out-of-state full racing programs.

**STATE AUDITOR FEE** The State Auditor and Inspector receives one-tenth of one percent (1/10th of 1%) of total monies wagered at the racing enclosure on out-of-state simulcast races as well as OTW facilities on all races.

**THOROUGHBRED HORSE RACING** The form of horse racing in which each participating horse is a Thoroughbred horse registered with The Jockey Club or any successor organization, mounted by a Jockey, and engaged in races on the flat.

**UNCLAIMED TICKETS** Tickets must be cashed within sixty (60) days after their purchase. Any unclaimed proceeds will be deposited into the Oklahoma Breeding Development Fund Special Account on a calendar quarterly basis.

WIN, PLACE, SHOW (WPS) The total wagers under the pari-mutuel system on any horse in a particular race to finish first, second, or third.